


WATERBATHS AND OILBATHS



40°

30°

New bath generation, still more accurate through innovative control technology

Combined start delay and hold time; on "Excellent" models setpoint-dependent

More security through at least double overtemperature protection on all baths

Well-tempered

Optimal timing

Safe as houses

>>>> www.memmert.com

20°

10°

Waterbaths Basic 7-45 litre

The new professional generation

Unique in its accuracy!

The latest generation of Memmert waterbaths and oilbaths - that is the combination of high-grade anti-corrosion stainless steel with the latest electronics. For maximum functional security and decisive advantages in convenience and ease of operation. By professionals made for professionals.

With a setpoint resolution of 0.1°C, indicated temperature to the nearest 0.1°C, and timer programming of switch-on delay and hold time in 1-minute steps, the accuracy of Memmert thermostatic baths is carried to a new dimension!

E - an excellent decision!

In the Excellent version the Memmert waterbaths and oilbaths perfectly conform to professional requirements of quality management and to technical regulations and standards:

- Excellent overtemperature protection and digital level monitor to guarantee secure long-term tests – with visual and audible alarm signals
- Excellent quality assurance on standardised or documented material tests through ±5°C recalibration facility on the controller
- Excellent user friendliness through programmable start of hold time only after reaching the temperature setpoint



Waterbaths Excellent 7-45 litre

WNE 7-45: $+10^{\circ}$ C to $+95^{\circ}$ C plus boiling stage

additionally as standard: either electronic adjustable temperature monitor TWW or alternatively adjustable temperature limiter TWB (to be chosen in setup)

optional water flow cooling for WNE 10 to 45 (at extra charge)

Waterbaths Excellent 45 litre with circulating pump

WPE 45: $+10^{\circ}$ C to $+95^{\circ}$ C

relay cut-out close to setpoint (ca. +10°C) and mechanical temperature limiter TB at 135°C

additionally as standard: either electronic adjustable temperature monitor TWW or alternatively adjustable temperature limiter TWB (to be chosen in setup)

optional water flow cooling for WPE 45 (at extra charge)

Oilbaths Excellent 7-45 litre

ONE 7-45: +20°C to +200°C

relay cut-out close to setpoint (ca. +10°C) and mechanical temperature limiter TB at 230°C additionally as standard electronic adjustable temperature limiter TWB



- 1 WNE 22 with shaking device (requires special gable cover La
- **2** WNE 45

- **3** ONE 29
- **4** WNE 14

- **5** WNE 10
- **6** WNB 7



Convenience and security through the latest control technology

Because there are such great variations in thermal tests and tested materials, Memmert offers waterbaths in two performance classes. For warming paraffin wax, for example, the Basic waterbath is usually adequate. The Excellent version on the other hand supports reliable and precise testing processes; e.g. safety glass for the motor and aircraft industries is tested in the waterbath for its moisture absorption, the oilbath with its higher temperatures up to +200°C is ideal for testing and calibrating temperature sensors, among others.

Push and turn – intuitive operation of the control

Memmert carries out the entire development, production and assembly of all baths in-house. This allows electronic development and product design to be matched exactly to customer requirements. In the Basic versions an electronic PID controller ensures that the selected temperature is accurately reached and maintained. The multi-functional fuzzy-supported PID control on the Excellent versions guarantees maximum security. Two high-grade platinum sensors are responsible for temperature control and for monitoring temperature and level. Like a climbing team on a rope they communicate with each other and ensure uninterrupted fault-free temperature control; the high-grade 4-wire circuit guarantees uncorrupted transmission of measurements.

The result can readily be seen behind the easyclean glass window: all essential settings and operating states are clearly displayed.

Only from Memmert and patent applied for: the push-turn control for intuitive operation of the entire menu.

The functions of the Basic version WNB

- 1 Normal operation
 Press the SET key, select the setpoin
- 2 Delayed switch-on Go home in the evening; in the morning the bath is already at temperature. from 0 to 99:59 hrs (Excellent: 999 hrs) setting accuracy: 1 minute
- 3 Programmable hold time
 Select to the nearest minute how long the waterbath should hold the temperature. from 0 to 99:59 hrs (Excellent: 999 hrs) setting accuracy: 1 minute
- 4 Visual alarm

If the setpoint temperature is exceeded by more than 10°C the monitor relay permits emergency operation, indicated visually by the flashing alarm signal.

If the factory-set maximum temperature is exceeded the mechanical temperature limiter TB switches off the heating permanently and the alarm symbol is on continuously.







Anti-corrosion stainless steel – including the accessories

It is not only the inner tank which is made from pure, fully recyclable stainless steel (Mat. 1.4301). The same material is used for outer casing, cover, and the full range of accessories such as test tube racks, bottom grating or retainer plates for the shaker attachment. For optimal hygiene and at the same time perfectly easy to clean.

The functions of the Excellent version WNE – WPE – ONE

Excellent versions offer everything included in the Basic versions and in addition still more convenience and security: start of hold period only after reaching the setpoint, re-calibration on the controller, and audible signals e.g. on overtemperature and programme end.

- 1 Electronic overtemperature protection Set the monitoring temperature with 0.1°C accuracy up to 10°C above nominal temperature. If there should be a fault, you can choose in setup through standard function selection between continuation of the procedure (TWW) or abort (TWB).
- 2 Level
 This flashes on low liqui

This flashes on low liquid level. At the same time there is an audible alarm and the heating is switched off automatically.

3 Audible signals

There is a brief beep at programme end and also as input acknowledgement. On overtemperature and low liquid level there is an audible signal together with a visual alarm

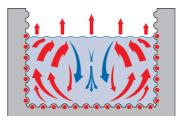
4 Circulating pump (WPE 45 only)
The circulating pump in the WPE 45 optimises the thermal uniformity of the large water volume!



Dual-use heating design

The tank does not contain any heating elements liable to corrode or attract lime deposits. Fully protected against moisture and yet close to the tank contents, the heating is located underneath deep-drawn and easy-to-clean ribs. This form of construction generates natural turbulence and therefore better temperature distribution in the bath. Heating from three sides ensures optimal temperature uniformity. At 95°C water temperature the deviation over the entire bath is less than 0.36°C!





optimal temperature uniformity

Water level control

Where an almost constant water level is required, each thermostatic bath can optionally be fitted with a level control device (at extra charge). The bath is connected by hoses to the mains water system and is continuously supplied drop-wise with additional water. An additional overflow permits maintaining two different water levels.

Two baths in one

The electronically controlled shaker attachment (at extra charge) is available in two versions for different bath sizes (requires special gable cover L4). It converts the models from size W14 upwards into an adjustable-speed shaking bath with horizontal movement from 10 to 150 strokes per minute.

An electronic blockage protection switches off the motor within fractions of a second on a sudden overload.



For each bath its cover

On all models there is the choice (at extra charge) between gable cover and/or flat cover with ring openings for different flask diameters. The closed gable cover prevents excessive evaporation of the thermostating liquid. The slope discharges any condensate towards the sides well away from any objects inside the bath.



At a glance: technical data, models and accessories for water- and oilbaths (see picture at bottom of page 7)

Model sizes	5			7	10	14	22	29	45
Stainless steel	Contents	арр	rox. I	7	10	14	22	29	45
container	Length	(A)	mm	240	350	350	350	590	590
	Width	(B)	mm	210	210	290	290	350	350
	Height	(C)	mm	140	140	140	220	140	220
Stainless steel	Length	(D)	mm	468	578	578	578	818	818
casing	Width	(E)	mm	356	356	436	436	516	516
	Height (with flat cover)	(F)	mm	238	238	238	296	238	296
	Height (with gable cover)	(G)	mm	337	337	347	405	343	401
Temperature	Water baths variation/distribution		°C	±0,1/±0,25	±0,1/±0,25	±0,1/±0,25	±0,1/±0,25	±0,1/±0,25	±0,1/±0,2
deviation	Oil baths variation/distribution		°C	±0,3/±1	±0,3/±1	±0,3/±1	±0,3/±1	±0,3/±1	±0,3/±1
Electrical supply	Electrical supply 230 V ⁵⁾ (±10%), 50/60 Hz; Electrical load W/O during heating	ng approx. W		1200	1200	1800	2000	2400	2800
Shipping	Net weight (with one cover option)	appro	x. kg	11	13	15	16	22	24
details	Gross weight in Triwall carton/wooden case		x. kg	14/22	17/26	19/30	20/32	29/42	31/46
Packed dimen-	Length	appro	x. cm	57/60	67/70	67/70	67/70	91/94	91/94
sions carton/ wooden case	Width	appro	x. cm	45/48	45/47	53/56	53/56	61/64	61/64
(case = extra	Height (with flat cover)		x. cm	42/36	38/36	40/36	46/42	40/36	46/42
charge)	Height (with gable cover)	appro	x. cm	42/47	38/46	40/46	46/52	40/46	46/52
Water baths ¹⁾ with timer	WNB ⁶⁾ (BASIC) with control range from +10 °C ²⁾ to +95 °C and additional boiling stage	Order No.		WNB 7	WNB 10	WNB 14	WNB 22	WNB 29	WNB 45
Basic: up to 99:59 h	WNE ⁶⁾ (EXCELLENT) with control range from +10 °C ²⁾ to +95 °C and additional boiling stage	Orde	r No.	WNE 7	WNE 10	WNE 14	WNE 22	WNE 29	WNE 45
Excellent: up to 999 h	WPE 6 (EXCELLENT) with circulation pump with control range from +10 °C 2 to +95 °C and boiling stage (only with pump switched off)	Orde	r No.	-	-	-	-	-	WPE 45
Oil baths ^{1) 3)}	ONE 6 (EXCELLENT) with timer up to 999 h with control range from $+20~^{\circ}\text{C}^{2)}$ to $+200~^{\circ}\text{C}$	Orde	r No.	ONE 7	ONE 10	ONE 14	ONE 22	ONE 29	ONE 45
Special	Flat stainless steel cover ring set openings	nu	mber	1	3	6	6	8 4	8 4
equipment	with concentric ring sets Ø of the openings (for sizes 29 + 45 two options available)	Orde	Ø er No.	187 L0	107 L0	87 L0	87 L0	107 187 L0 L2	107 187 L0 L2
	Fitted stainless steel gable cover for condensate drainage/(with shaking device L4)	Orde	r No.	L1	L1	L1/L4	L1/L4	L1/L4	L1/L4
	Water level control (for WNB, WNE, WPE)	Orde	r No.	L3	L3	L3	L3	L3	L3
	Works calibration certificate (37° C for WNE, WPE; 160° C for ONE)	Orde	r No.	Z4	Z4	Z4	Z4	Z4	Z4
	Test tube racks (W7: 56 holes; Ø 18 mm each) Test tube racks (W7: 24 holes; Ø 18 mm each)		r No. r No.	con table nade / r			right		
	Portable stainless steel rack for 10 baby bottles (for WNB, WNE, WPE) Maximum capacity each bath		r No. mber	_ _	N00(x) 1	N00(x) 2	_ _	N00(x) 4	_ _
	Shelf reversible for 2 heights (30 or 60 mm)	Orde	r No.	L5	L5	L5	L5	L5	L5
	Cooling system (for WNB, WNE, WPE, water cooling)	Orde	r No.	-	L7	L7	L7	L7	L7
	Shaking device ⁴⁾ incl. support frame (for test tube racks or support basket with perforated shelf) for fitting into water baths with electronic speed control (speed from 10 to 150 strokes per minute); stroke 15 mm (horizontal back/forth movements)	Orde	er No.	-	-	M00	M00	M01	M01
	Support basket with perforated mounting shelf (stainless steel) with grid perforations to take clips for conical flasks	Orde	r No.	-	-	M10	M10	M10	M10
	Clip for 100 ml flask; 18 flasks max.		r No.	-	-	-	-	M11(x)	M11(x)
	Clip for 100 ml flask; 12 flasks max. Clip for 200 ml flask; 14 flasks max.		r No. r No.	_	_	M11(x) -	M11(x) -	M12(x)	M12(x)
	Clip for 200 ml flask; 6 flasks max.	Orde	r No.	-	_	M12(x)	M12(x)	- ' '	_
	Clip for 300 ml flask; 14 flasks max. Clip for 300 ml flask; 6 flasks max.		r No. r No.	_	_	— M13(x)	— M13(x)	M13(x)	M13(x)
	Clip for 500 ml flask; 8 flasks max. Clip for 500 ml flask; 5 flasks max.	Orde	r No. er No.	_ _	_ _	M14(x)	M14(x)	M14(x)	M14(x)
	Rack for 216 test tubes Ø 14,5 mm	Orde	r No.	_	-	-	-	M21	M21
	Rack for 110 test tubes Ø 14,5 mm		r No.	-	_	M21	M21	-	_
	Rack for 180 test tubes Ø 18 mm Rack for 90 test tubes Ø 18 mm		r No. r No.	_	_	— M22	— M22	M22 -	M22 -
	Rack for 54 test tubes Ø 32 mm		r No.	-	-	-	-	M23	M23
	Rack for 25 test tubes Ø 32 mm	Orde	r No	_	-	M23	M23	_	_

Subject to technical modifications


not available

Please do not forget to order a cover!
 The control range starts at least 5 °C, on WPE 15 °C above ambient temperature.
 We recommend Silicone oil with a flash point >300 °C

⁴⁾ On shaking device special gable cover L4
5) Other voltages to special order
(x) Please specify quantity required after the order number.

WNB: Waterbath Natural Circulation Basic WNE: Waterbath Natural Circulation Excellent WPE: Waterbath Pump Circulation Excellent ONE: Oilbath Natural Circulation Excellent

Accessories made of stainless steel




Stainless steel grating adjustable to two levels



Ergonomically optimised test tube racks in stainless steel (no hot handholds)




Stand for baby food bottles



Test tube racks




Variable shaker attachment in two versions for WNB/WNE 14/22 as well as WNB/WNE/WPE 29/45



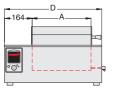
Mounting shelves W14/22: 12 flasks 100 ml or 6 flasks 200/300 ml or 5 flasks 500 ml

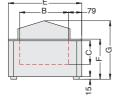


Retaining elements for conical flasks and test tubes (for shaking device)



Mounting shelves W29/45: 18 flasks 100 ml or 14 flasks 200/300 ml or 8 flasks 500 ml





Dimensions of waterbaths and oilbaths (see table left)

Test tube racks

2-row racks				
Ømm	Width (Wr) mm	Order No.		
10	40	N20(x)		
12	40	N21(x)		
14,5	43	N22(x)		
18	50	N23(x)		
21	55	N24(x)		
32	80	N25(x)		
	Ø mm 10 12 14,5 18 21	Ø mm Width (Wr) mm 10 40 12 40 14,5 43 18 50 21 55		

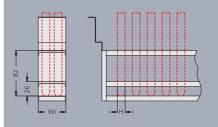
	3-row racks						
	Holes (H) num.	Ø mm	Width (Wr) mm	Order No.			
	60	10	50	N30(x)			
	60	12	55	N31(x)			
	36	14,5	60	N32(x)			
	36	18	70	N33(x)			
	30	21	80	N34(x)			

4-re	4-row racks					
Hole num	s (H) . Ø mm	Width (Wr) mm	Order No.			
80	10	64	N40(x)			
80	12	75	N41(x)			
48	14,5	85	N42(x)			
48	18	95	N43(x)			
40	21	110	N44(x)			

Technical data for W10 to 45

The maximum number of test tube racks of equal width in your water bath is calculated as follows:

- for W10/14/22 divide the useful width of the bath by the width of the test tube racks.
- for W29/45 divide the useful length of the bath by the width of the test tube racks.



Technical data for W7

56 holes (7x8); 18 mm dia. bath holds 1, Order no. N07

24 holes (3x8); 18 mm dia. bath bolds 1 or 2, Order no. N08

Memmert GmbH + Co. KG P.O. Box 1720

P.O. Box 1720 D-91107 Schwabach Germany Tel. +49 (0) 9122 / 925 - 0 Fax +49 (0) 9122 / 145 85

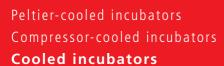
E-Mail: sales@memmert.com

OUR PROGRAMME

Universal ovens Incubators Hot air sterilisers **Ovens**



Vacuum ovens







CO₂ incubators



Humidity chambers



Water and oil baths

Your Memmert Partner

Upon your request we are pleased to send you detailed brochures

www.memmert.com

Some of the illustrations in this publication include special accessories. We reserve the right of technical modifications. Dimensions are subject to confirmation.